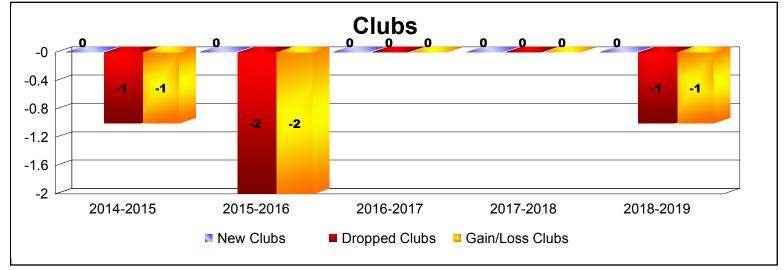
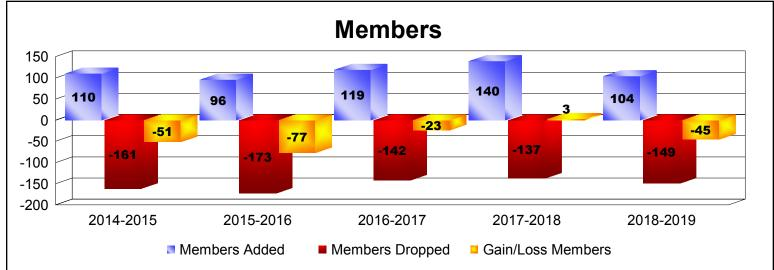
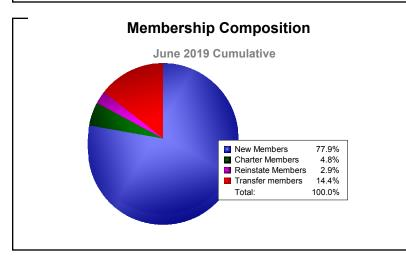
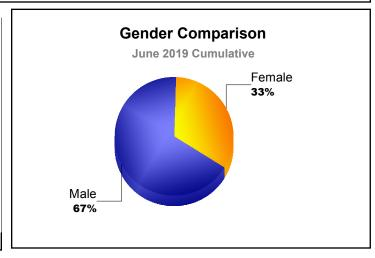
District 11 E1 As of June 2019 Cumulative

Year	New Clubs	Dropped Clubs	Gain/ Loss Clubs	New Members	Charter Members	Reinstate Members	Transfer Members	Total Member Added	Total Members Dropped	Gain/ Loss Members
2014-2015	0	-1	-1	102	1	4	3	110	-161	-51
2015-2016	0	-2	-2	86	3	6	1	96	-173	-77
2016-2017	0	0	0	109	0	6	4	119	-142	-23
2017-2018	0	0	0	125	0	9	6	140	-137	3
2018-2019	0	-1	-1	81	5	3	15	104	-149	-45
Average	0	-1	-1	101	2	6	6	114	-152	-39









MBR0065 Page 1 of 1 10/3/2019 3:06:50PM